

PROPERTY HIGHLIGHTS:

VACANCIES OFFERING MOVE-IN READY SUITES RANGING FROM 1,500-16,721 SF

TWO FULL FLOORS AVAILABLE

ICONIC PLAZA LOCATION

BUILDING SIGNAGE AVAILABLE FOR FULL FLOOR USERS
BEST PARKING ON THE PLAZA- 4:1,000 SF COVERED GARAGE

\$25.00 PSF FULL SERVICE

MORE INFORMATION:

DREW HARDING

- **D** 816.777.2859
- E DHARDING@OPENAREA.COM

SEAN CRAVEN

- D 816.777.2838
- E SCRAVEN@OPENAREA.COM

TIM SCHAFFER

- D 816.876.2535
- E TSCHAFFER@OPENAREA.COM


AREA REAL ESTATE ADVISORS

- A 4800 MAIN ST. SUITE 400 KANSAS CITY, MO 64112
- P 816.895.4800 W OPENAREA.COM















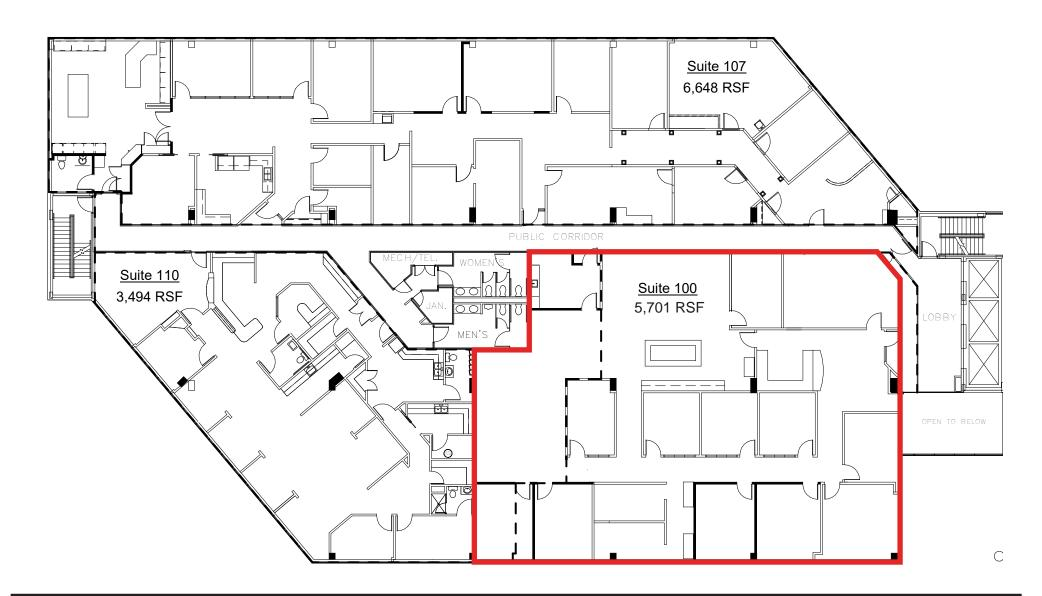
AREA REAL ESTATE ADVISORS

A 4800 MAIN ST, SUITE 400 • KANSAS CITY, MO 64112

P 816.895.4800 W OPENAREA.COM

FIRST FLOOR





AREA REAL ESTATE ADVISORS

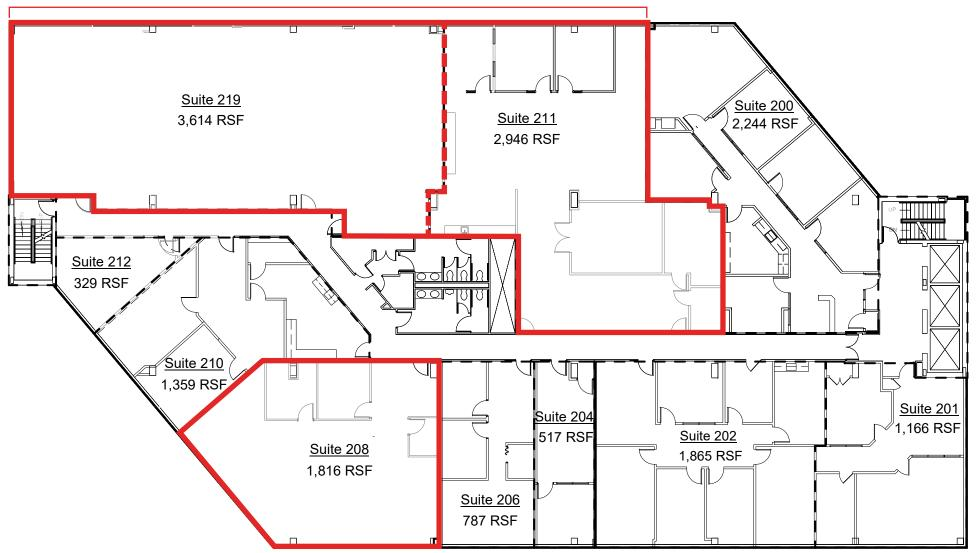
A 4800 MAIN ST, SUITE 400 • KANSAS CITY, MO 64112

P 816.895.4800 W OPENAREA.COM

SECOND FLOOR



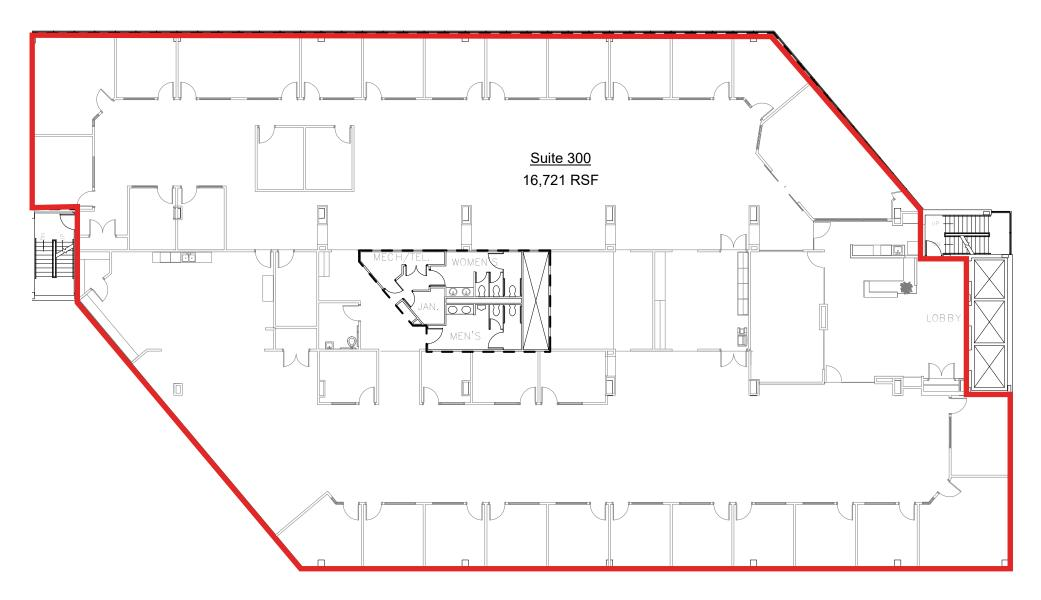
2,946 SF - 6,560 SF



AREA REAL ESTATE ADVISORS

THIRD FLOOR

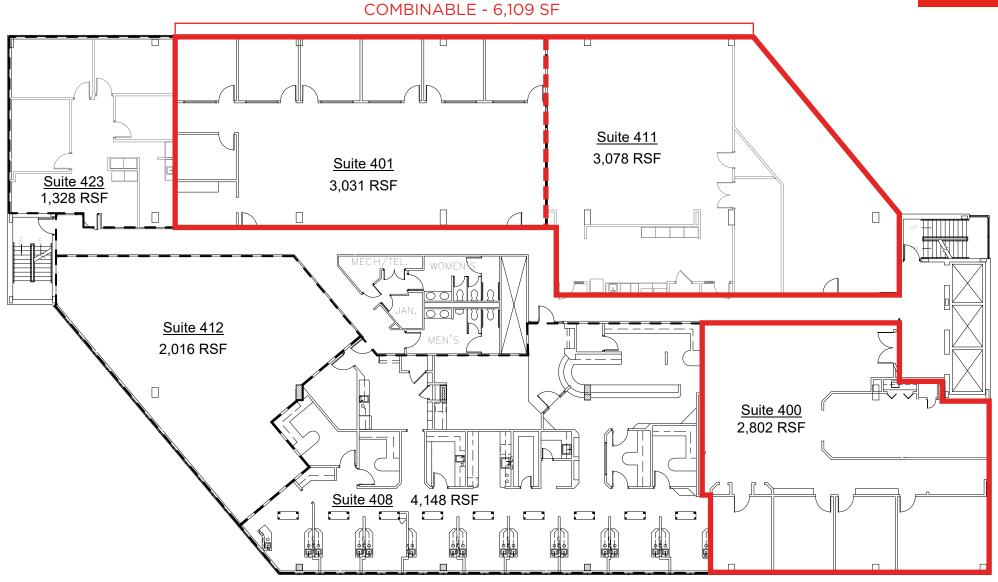




AREA REAL ESTATE ADVISORS

FOURTH FLOOR





AREA REAL ESTATE ADVISORS

A 4800 MAIN ST, SUITE 400 • KANSAS CITY, MO 64112

P 816.895.4800 W OPENAREA.COM

FIFTH FLOOR

*AVAILABLE 9/1/2023



